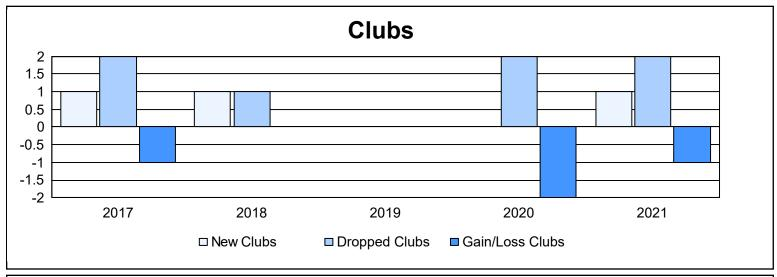
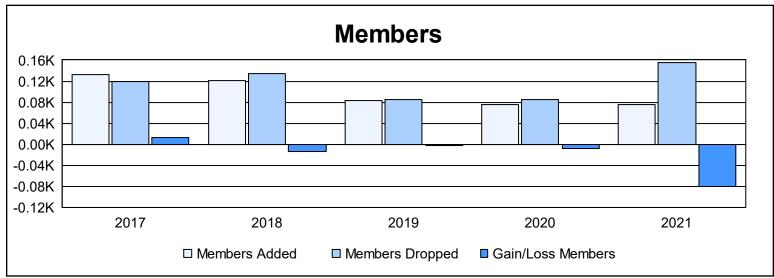
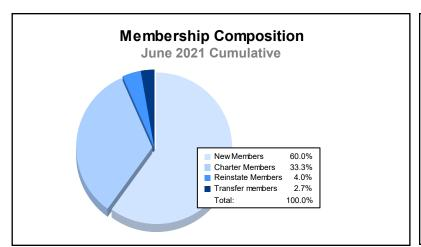
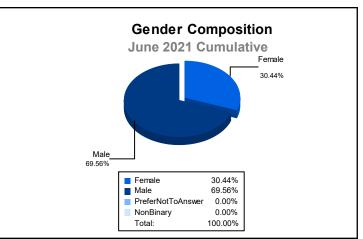
District 42 As of June 2021 Cumulative

Year	New Clubs	Dropped Clubs	Gain/ Loss Clubs	New Members	Charter Members	Reinstate Members	Transfer Members	Total Member Added	Total Members Dropped	Gain/ Loss Members
2016-2017	1	2	-1	103	22	1	7	133	120	13
2017-2018	1	1	0	94	20	4	3	121	135	-14
2018-2019	0	0	0	79	1	2	1	83	85	-2
2019-2020	0	2	-2	68	2	2	4	76	85	-9
2020-2021	1	2	-1	45	25	3	2	75	156	-81
Average	1	1	-1	78	14	2	3	98	116	-19









MBR0065 Page 2 of 2 11/15/2021 2:32:15AM